TROUBLESHOOTING DECISION TREE

Problem ①

Is there a tick tick sound when the ignition switch is on?

There is a

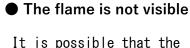
Do you see a flame?

(Does the flame ignite on the main burner?)

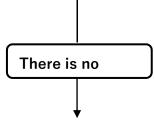
Flame is visible

The nozzle hole on the side of the burner inlet may be clogged. Use a dedicated nozzle cleaning rod to pierce the clogged nozzle hole.

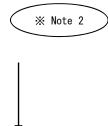
※ Note 1



safety device in the gas valve is locked. Turn the gas valve to "OFF" and slowly open it again to "ON".



- The power plug may not be plugged in.
- → Plug in the power outlet.
- The circuit breaker may be "OFF"
- Turn on the circuit breaker to "ON" position.



Not resolved

Please contact SHINPO AMERICA TEL: +1 (925) 223-8673

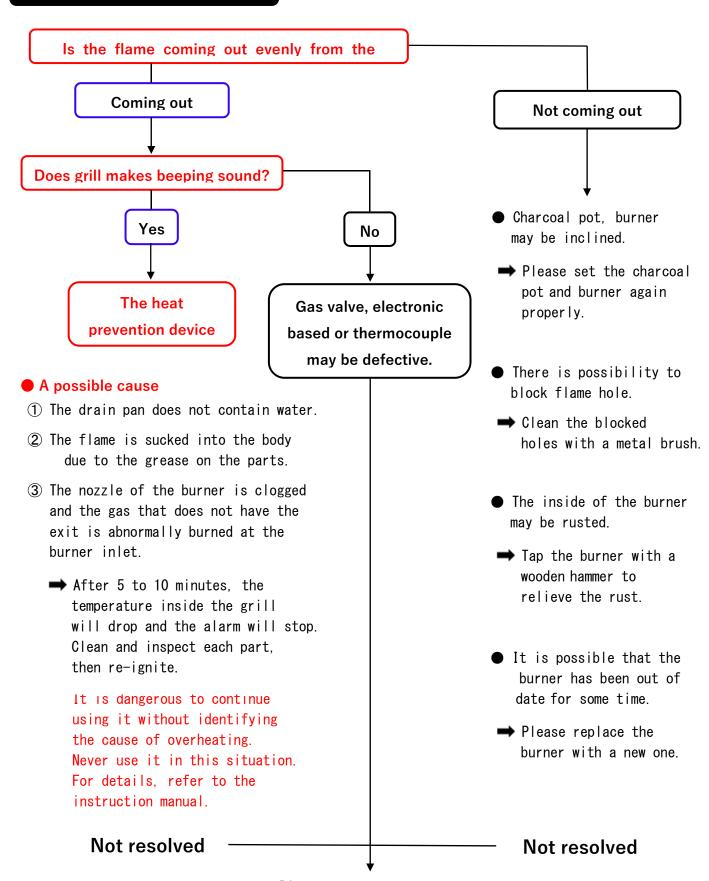
Not resolved

Please contact Electric contractor or SHINPO AMERICA

TEL: +1 (925) 223-8673

- It may cause another malfunction.
- * Note 2 If the circuit breaker is turned "OFF" even if the breaker is turned "ON", there is a possibility of a shock somewhere in the electrical system of the grill. In this case, please contact SHINPO AMERICA. [TEL: +1 (925) 223-8673]

Problem ② The Flame goes out

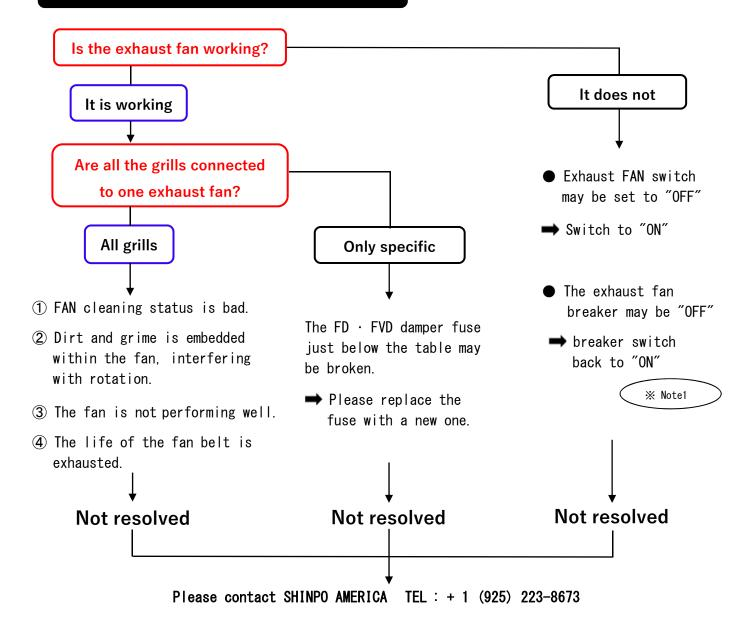


Please contact SHINPO AMERICA TEL: + 1 (925) 223-8673

Problem 3 The beef does not cook well

- Charcoal pot, burner may be inclined.
- → Please set the charcoal pot and burner again properly.
- The inside of the burner may be rusted.
- → Tap the burner with a wooden hammer to relieve the rust.
- There is possibility to block flame hole.
- → Clean the blocked holes with a metal brush.
- It is possible that the burner has been out of date for some time.
- → Please replace the burner with a new one.

Problem 4 The grill can not draw smoke well



Note 1 - If the circuit breaker is turned "OFF" even if the breaker is turned "ON", there is a possibility of a shock somewhere in the electrical system of the grill. In this case, please contact SHINPO AMERICA. [TEL: +1 (925) 223-8673]